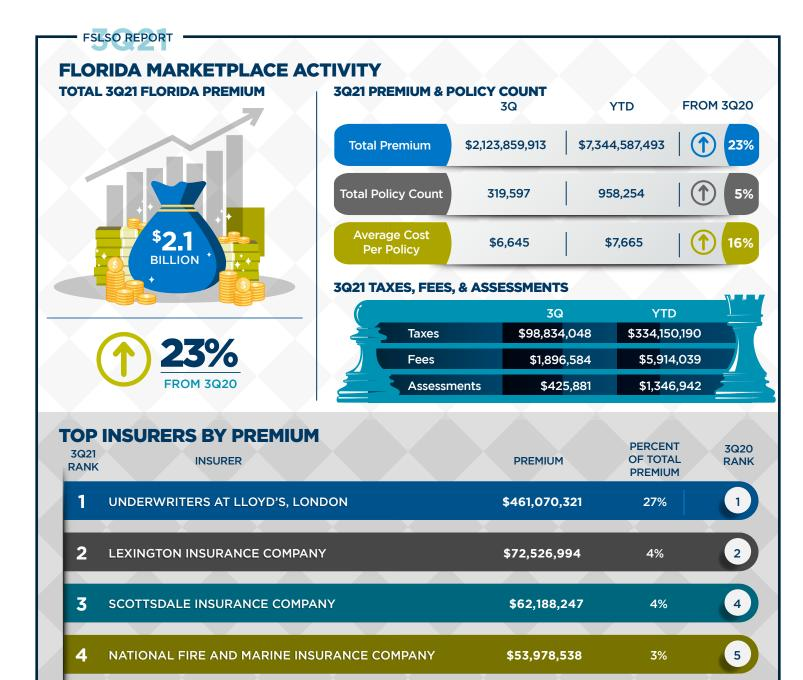
# 3021 SUBMIT DATE REPORT



**FACILITATING COMPLIANCE THROUGH INNOVATIVE SOLUTIONS** 



## **TOP COVERAGES BY PREMIUM**

QBE SPECIALTY INSURANCE COMPANY

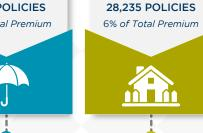
\$632,228,971
42,349 POLICIES
30% of Total Premium

5

COMMERCIAL GENERAL LIABILITY (5000)

\$330,952,019
51,970 POLICIES
16% of Total Premium

EXCESS COMMERCIAL GENERAL LIABILITY (5006) \$149,536,595 5,326 POLICIES 7% of Total Premium



\$53,968,122

**HOMEOWNERS** 

**HO-3** 

(2002)

\$123,124,189

COMMERCIAL PACKAGE (1005)
\$111,903,115
22,001 POLICIES
5% of Total Premium

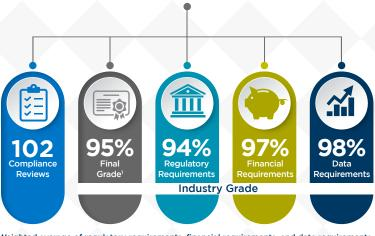
3%

8

Data herein is based upon policy transactions submitted between 07/01/21 and 09/30/21 and is current as of 10/01/21. All figures have been rounded to the nearest dollar amount.



# MARKETPLACE MONITORING **COMPLIANCE REVIEW**



Weighted average of regulatory requirements, financial requirements, and data requirements.

#### **EDUCATION**



# **FINANCIAL REVIEWS PREMIUM RECONCILIATION**



Manually Reconciled Transactions

11,734



**Number of Unfiled** Transactions

381



**Unfiled Premium** 

\$72,884,995



Taxes, Service Fees, Assessments, and Penalties Recovered

\$1,584,339

Taxes, Service Fees, Assessments, and Penalties Recovered YTD

\$3,470,007

Unfiled Premium YTD | \$169,710,167

#### **PRODUCTION LEDGER REVIEW**



30,759

Manually Reconciled **Transactions** 



3,764

**Number of Unfiled** Transactions



\$23,308,769

Unfiled Premium



\$1,173,676

Taxes, Service Fees, Assessments, and **Penalties Recovered** 

Taxes, Service Fees, Assessments, and Penalties Recovered YTD

\$3,493,969

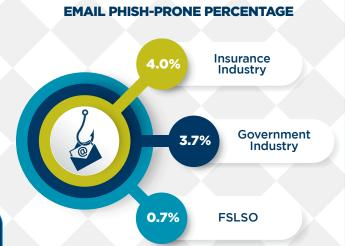
Unfiled Premium YTD \$73,265,214

# **FSLSO REPORT**

### INFORMATION TECHNOLOGY

#### 2021 1Q-3Q UPTIME OF FSLSO IT RESOURCES





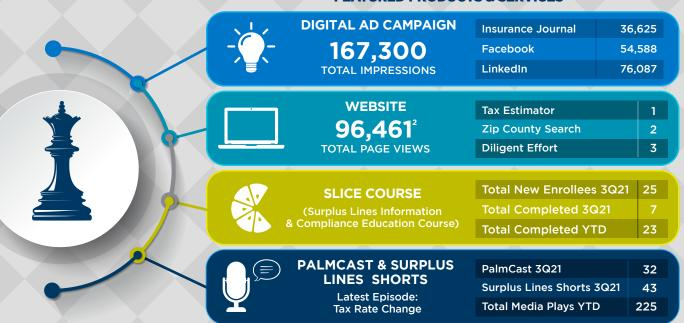
#### **BACKUP STRATEGIES**

Industry Standard Backup Strategy Rule FSLSO Backup Strategy Rule

3-2-1 6-3-2+1

# **PRODUCT & BUSINESS DEVELOPMENT**

#### **FEATURED PRODUCTS & SERVICES**



 $^{2}$  Data has been updated as of 10/25/2022 to reflect correct number of total website views for 3Q21

#### **ELECTRONIC COMMUNICATION**



#### **CUSTOMER OUTREACH**

**FSLA Convention LAAIA Annual Convention** 

#### **SOCIAL MEDIA**

	in	<b>y</b>	f	
Posts	25	24	26	23
Impressions	9,827	3,682	672	736

#### **COMMUNITY OUTREACH**

**ECHO Back to School Drive**