

Data herein is based upon policy transactions submitted between 10/01/23 and 12/31/23 and is current as of 01/01/24. All figures have been rounded to the nearest dollar amount

Top 10 Insurers by Premium · 4923



4Q23 RANK	INSURER	PREMIUM	% of TOTAL PREMIUM	3Q22 RANK
381881	UNDERWRITERS AT LLOYD'S, LONDON	\$510.1M	16.1%	1
2	NATIONAL FIRE AND MARINE INSURANCE COMPANY	\$127.6M	4.0%	2
3	EVANSTON INSURANCE COMPANY	\$78.6M	2.5%	3
4	TRISURA SPECIALTY INSURANCE COMPANY	\$73.6M	2.3%	7
5	WESTCHESTER SURPLUS LINES INSURANCE COMPANY	\$71.5M	2.3%	5
6	STEADFAST INSURANCE COMPANY	\$69.4M	2.2%	10
7	SCOTTSDALE INSURANCE COMPANY	\$61.8M	2.0%	4
8	STARR SURPLUS LINES INSURANCE COMPANY	\$61.7M	2.0%	23
9	LEXINGTON INSURANCE COMPANY	\$60.8M	1.9%	8
10	KINSALE INSURANCE COMPANY	\$57.6M	1.8%	11

Top 10 Coverages by Premium · 4923

COMMERCIAL PROPERTY (1000)



\$1.0B

36,305 POLICIES 31.8% of Total Premium

COMMERCIAL **GENERAL LIABILITY** (5000)



\$496.0M

52,939 POLICIES

15.7% of Total Premium

EXCESS COMMERCIAL GENERAL LIABILITY (5006)



\$260.6M

8,054 POLICIES 8.2% of Total Premium

COMMERCIAL PACKAGE (1005)



\$181.9M

20,493 POLICIES 5.7% of Total Premium

3.7% of Total Premium

MISCELLANEOUS E&O LIABILITY (7003)



\$86.8M

3,815 POLICIES 2.7% of Total Premium

CYBER LIABILITY (5022)



\$77.9M

3,055 POLICIES of Total Premium

COMMERCIAL (1001)

BUILDERS RISK -



\$74.6M

1,101 POLICIES of Total Premium WINDSTORM AND/OR HAIL - COMMERCIAL (1013)



\$67.8M

2,081 POLICIES of Total Premium

\$117.2M

וַ צּוֹ

HOMEOWNERS

HO-3

(2002)

19,746 POLICIES

MISCELLANEOUS LIABILITY (5021)



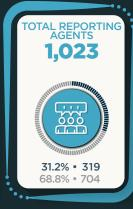
\$64.8M

2,336 POLICIES of Total Premium

Agent Activity 4923



TOTAL LICENSED AGENTS 3,202 37.4% • 1,196 62.6% • 2,006

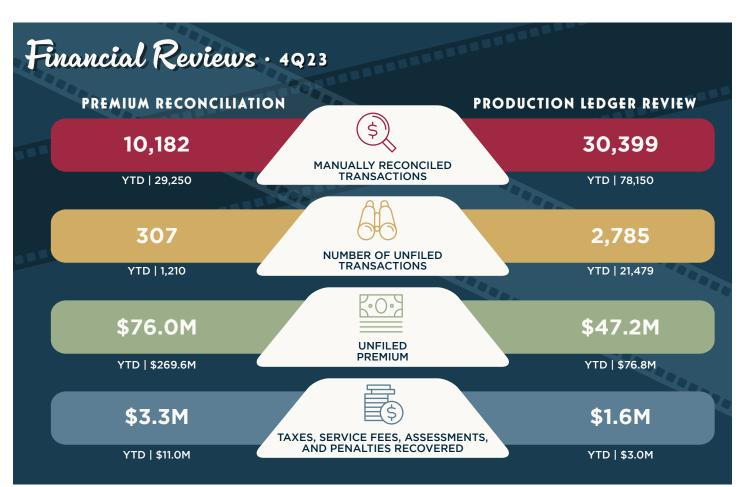


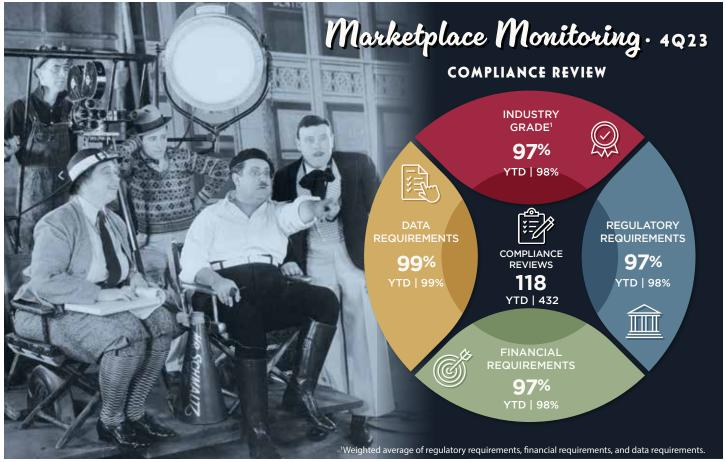
POLICY COUNT 1,358,656 69.5% • 211,172 30.5% • 92,575

PREMIUM \$3.1B YTD | \$15.2B 61.5% • \$1.9B 38.5% • \$1.2B

Resident













CE COURSE

4 **HOURS** ATTENDEES | 35

4-Hour Law & Ethics **Update General Lines**



STUDY MANUALS

TOTAL YTD | 442

55 - Hard Copy

23 - E-Book



WEBINAR

HOUR ATTENDEES | 57

Professional Insurance Agents (PIA) Surplus Lines Insurance for Retail Agents

Information Technology · 4923

UPTIME OF FSLSO IT RESOURCES



SERVICES NOT MANAGED BY FSLSO

99.995% **Uptime** YTD | 99.993%



HELP DESK REQUESTS RESOLVED

220 YTD | 814

EMAIL PHISH-PRONE PERCENTAGE



4.5%

INSURANCE INDUSTRY YTD | 4.20%

0.0%

FSLSO YTD | 0.15%





4.0%

GOVERNMENT INDUSTRY YTD | 3.98%





