

florida surplus lines service office

/ FLORIDA MARKETPLACE ACTIVITY

TOTAL 2Q17 FLORIDA PREMIUM

\$1.75 BILLION

2Q17 PREMIUM & POLICY COUNT

	FROM 2Q16	2Q	YTD
Policy Count	† 11%	299,408	556,325
Total Premium	†11 %	\$1,753,464,644	\$3,029,262,094
Average Cost Per Police	ry .	\$5,856	

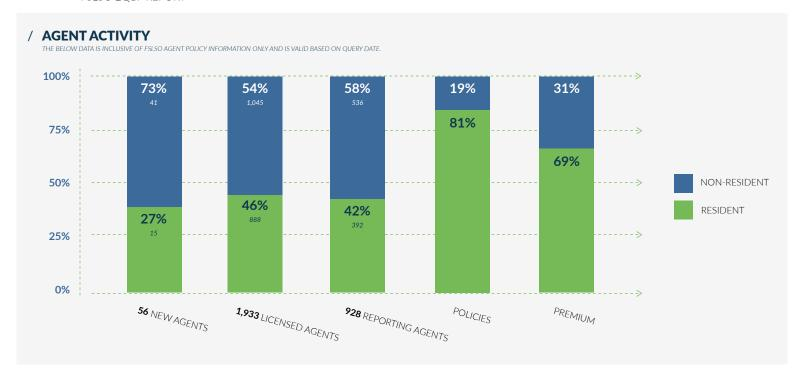
2Q17 TAXES, FEES & ASSESSMENTS

	2Q	YTD
Taxes	\$74,953,661	\$133,916,311
Fees	\$2,012,478	\$4,070,107
Assessments	\$457,038	\$821,952

/	/ TOP INSURERS BY PREMIUM							
	2Q17 RANK	INSURER	PREMIUM	PERCENT	OF TOTAL PREM	ИIUM		2Q16 RANK
	1	LLOYD'S UNDERWRITERS AT LONDON	\$503,385,454				29%	1
	2	LEXINGTON INSURANCE COMPANY	\$147,727,668		8%			2
	3	SCOTTSDALE INSURANCE COMPANY	\$58,661,566	3%				3
	4	INDIAN HARBOR INSURANCE COMPANY	\$50,334,379	3%				15
	5	WESTCHESTER SURPLUS LINES INSURANCE CO.	\$50,291,656	3%				4

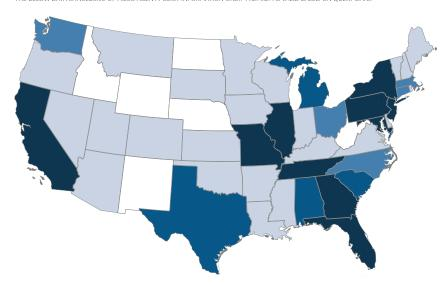
/ TOP COVERAGES BY PREMIUM





FLORIDA REPORTED PREMIUM BASED ON AGENT LOCATION

THE BELOW DATA IS INCLUSIVE OF FSLSO AGENT POLICY INFORMATION ONLY. PREMIUM IS VALID BASED ON QUERY DATE.



TOP TEN STATES

AGENT STATE	PREMIUM	# OF AGENTS
FLORIDA	\$1,191,645,991	374
GEORGIA	\$179,651,822	55
CALIFORNIA	\$38,785,092	39
NEW JERSEY	\$37,839,390	37
MARYLAND	\$37,388,534	6
NEW YORK	\$35,101,158	39
PENNSYLVANIA	\$34,630,443	31
ILLINOIS	\$32,434,680	40
MISSOURI	\$20,867,998	10
TENNESSEE	\$17,746,276	10

/ MARKETPLACE MONITORING

COMPLIANCE REVIEW		
 	2Q	YTD
COMPLIANCE REVIEWS	94	177
POLICIES REVIEWED	3,940	7,937
TRANSACTIONS REVIEWED	4,770	9,392
UNFILED TRANSACTIONS	212	573
AGENTS WITH UNFILED TRANSACTIONS	45	70
INDUSTRY GRADE	97 %	97 %
UNFILED PREMIUM	\$2,816,638	\$6,558,433

TAXES, SERVICE FEES, ASSESSMENTS ----- \$143,349 & PENALTIES RECOVERED

YTD ---- \$259,347

PREMIUM RECONCILIATION

	2Q	YTD
MANUALLY RECONCILED TRANSACTIONS	5,119	9,456
UNFILED TRANSACTIONS	144	227
UNFILED PREMIUM	\$18,797,287	\$30,820,757

TAXES, SERVICE FEES, ASSESSMENTS \$314,543 & PENALTIES RECOVERED

YTD ---- \$718,477

/ PRODUCT & BUSINESS DEVELOPMENT

FEATURED PRODUCTS & SERVICES

FSLSO TAX ESTIMATOR IN SLIP
Released May 2017
3,028 estimates provided in 2Q17



AGENT PROCEDURES MANUAL

335 views in 2Q17



60-HOUR COURSE

State exam pass rates for students taking our pre-licensing course increased 11%



LIVE CHAT!

Released April 2017 82 chats in 2Q17



FSLSO GO

NEW mobile app for surplus lines agents Coming - August 2017



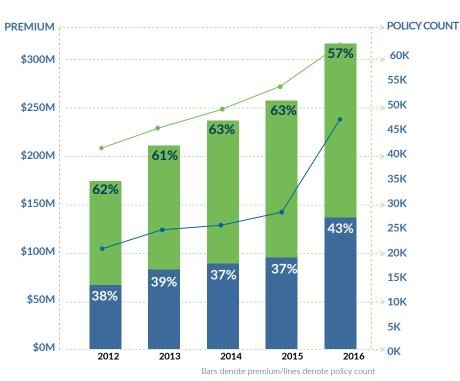
FLORIDA MARKET DATA

Redesigned, interactive tool for surpus lines data

Coming - August 2017

/ ANALYTICS: FIVE YEAR HOMEOWNERS (HO-3) TREND BY EFFECTIVE DATE





ANALYSIS: HO-3 TRANSACTIONS VS. FLORIDA SURPLUS LINES MARKETPLACE

increased to the largest percentage since 2003.

policy count increased by 69% from 2015 to 2016.



 The new business policy count for the entire Florida surplus lines market decreased more than 15%, while the HO-3 new business

• The percentage of HO-3 premium for new business policies has

 Based on data from the first two quarters, 2017 is on pace to surpass 2016 in the percentage for new business HO-3 premium.

EDUCATION & OUTREACH

TOP FIVE PAGES VIEWED

- (1) TAX ESTIMATOR
- 2 DILIGENT EFFORT
- 3 INSURER FINANCIALS
- 4 MARKET DATA REPORTS
- 5 AGENT PROCEDURES MANUAL

2Q17 TOTAL WEBSITE HITS 113,603

SOCIAL MEDIA

5,262 TWEET IMPRESSIONS 343 FOLLOWERS 47 TWEETS

Linked in

2,614 CONNECTIONS

You Tube

2,415 LIFETIME VIEWS

EDUCATION

27 ONLINE EDUCATION ACCOUNTS

7 | PRE-LICENSING COURSES

5 CONTINUING EDUCATION

179 ELECTRONIC NEWSLETTERS

59 STUDY MATERIALS
47 HARD COPY | 12 EBOOK