



3019 REPORT

FLORIDA MARKETPLACE ACTIVITY

TOTAL 3Q19 FLORIDA PREMIUM REPORTED



3Q19 PREMIUM & POLICY COUNT

	3Q	YTD	FROM 3Q18
Total Premium	\$1,450,612,616	\$5,245,545,119	17%
Policy Count	345,297	994,409	11%
Average Cost Per Policy	\$4,201	\$5,275	6 5%

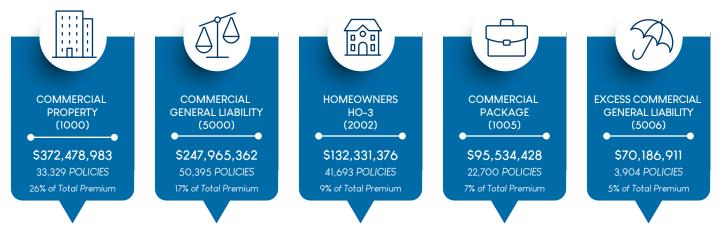
3Q19 TAXES, FEES, & ASSESSMENTS

	3Q
Taxes	\$68,516,116
Fees	\$1,830,931
Assessments	\$422,435

TOP INSURERS BY PREMIUM

INSURER	PREMIUM	PERCENT OF TOTAL PREMIUM	3Q1 RAN
LLOYD'S UNDERWRITERS AT LONDON	\$396,517,530		27%
SCOTTSDALE INSURANCE COMPANY	\$70,883,431	5%	3
LEXINGTON INSURANCE COMPANY	\$68,426,275	5%	2
INDIAN HARBOR INSURANCE COMPANY	\$55,416,412	4%	4
NATIONAL FIRE AND MARINE INSURANCE COMPANY	\$43,102,232	3%	8
	LLOYD'S UNDERWRITERS AT LONDON SCOTTSDALE INSURANCE COMPANY LEXINGTON INSURANCE COMPANY INDIAN HARBOR INSURANCE COMPANY NATIONAL FIRE AND MARINE	LLOYD'S UNDERWRITERS AT LONDON \$396,517,530 SCOTTSDALE INSURANCE COMPANY \$70,883,431 LEXINGTON INSURANCE COMPANY \$68,426,275 INDIAN HARBOR INSURANCE COMPANY \$55,416,412 NATIONAL FIRE AND MARINE \$43,102,232	LLOYD'S UNDERWRITERS AT LONDON \$396,517,530 SCOTTSDALE INSURANCE COMPANY \$70,883,431 LEXINGTON INSURANCE COMPANY \$68,426,275 INDIAN HARBOR INSURANCE COMPANY \$55,416,412 NATIONAL FIRE AND MARINE \$42,102,232 3%

TOP COVERAGES BY PREMIUM

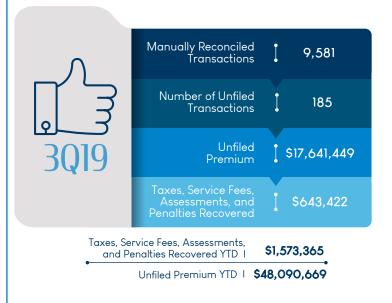


Data herein is based upon policy transactions submitted between 07/01/19 and 09/30/19 and is current as of 10/01/19. All figures have been rounded to the nearest dollar amount.




FINANCIAL REVIEWS

PREMIUM RECONCILIATION



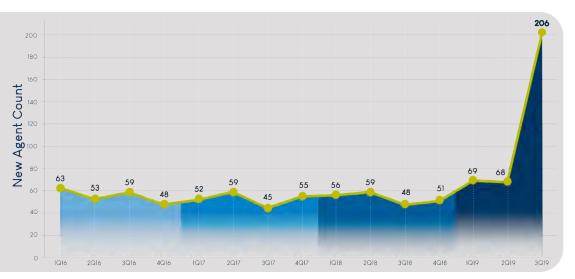
PRODUCTION LEDGER REVIEW



Unfiled Premium YTD | \$18,387,142

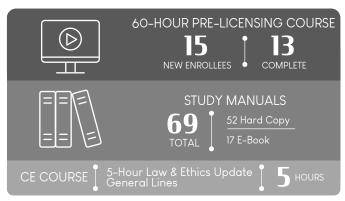
ANALYTICS RECORD NUMBER OF AGENTS REGISTERED WITH FSLSO

FSLSO used analytical tools to cross reference licensing data made available by the Florida Department of Financial Services to identify agents who had not registered with the FSLSO. Staff was able to contact and register nearly 50% more agents in the third quarter than the first two quarters combined.




MARKETPLACE MONITORING

EDUCATION

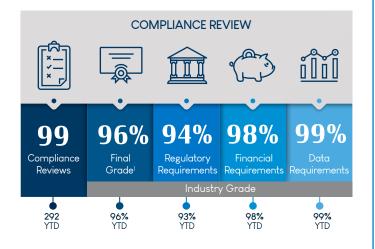


PRODUCT & BUSINESS DEVELOPMENT

NEW PRODUCT LAUNCH



WSIA Annual Marketplace



FEATURED PRODUCTS & SERVICES



WEBSITE

B6,802 TOTAL PAGE VIEWS 50% - Tax Estimator 5% - Agent Procedures Manual 1% - Market Data Reports

ELECTRONIC COMMUNICATION



COMMUNITY OUTREACH

Second Harvest Food Bank

ECHO Back-to-School Drive

9/11 Day of Remembrance

Weighted average of regulatory requirements, financial requirements, and data requirements.

03